Dual-screen AIO visitor management device P18 Instructions



Bozz Technology (Shenzhen) Co., Ltd.

Version:V1.0

Date:2021.05.13

I

Description of face recognition terminal P18



1. Application scenarios

It is suitable for office areas, hotels, administration, office buildings, schools, shopping malls, shops, communities, transportation, logistics, public services and management projects and other places that require personal verification.

2. Product characteristics

- Wide-dynamic binocular camera for live monitoring;
- Efficient infrared fill light;
- Optional QR code scanning window;
- Optional high-speed camera and fingerprint module;
- Optional NFC card reader, ID card reader, social security card reader;
- Support public network and LAN deployment mode, optional 4G communication module;
- Available in a variety of screen sizes
- The secondary screen can be rotated, and multi-angle face recognition

3. Product specification sheet

Product model		P18			
Screen	Size	10.1inch 15.6inch 7inch			
	Resolution	15.6" (1920*1080)			
		7" (1024X600) 10.1" (1280*800)			
	Туре	RGB	infrared		
	Resolution	2 Million Pixels	1.3 Million Pixels		
	Aperture	F2.4	F2.4		
	Focal length	3.0MM	3.0MM		
Camera	White balance	Automatic	Automatic		
	Broad dynamics	Support	Support		
	Vertical wide	88°	88°		
	angle				
	Horizontal wide	57°	57°		
	angle				
	Operating	Android 7.1 BOZZ OS			
	System				
	CPU	3288 A17*4 Frequency1.8GHz & Mali T764			
		Optional: RK3399 A72*2+ A53*4 Frequency1.8GHz & Mai			
Basic		T864 2G DDR+32G EMMC Optional: 4G DDR+16G/32G/64G			
specifications	SD				
		EMMC			
	Device power	DC 12V/3A			
	Power	24.1W Max			
	consumption				
	Relative	0%-90% (In the state of non-condensing water droplets)			
	Humidity				
	Operating	$0^{\circ}C \sim 45^{\circ}C$			
	temperature				
	Storage	-20°C ~ 70°C			
	temperature				
	Usage	Indoor			
	environment	<u> </u>			
	Equipment Size	267mm*264.9mm*350.5mm			
	Identification	Face/fingerprint/NFC/social security card/OCR/scan code			
	method				
		USB Type-A *4			
		RJ45 LAN port*1			
		Micro-USB Debug port*1			
	Port	DC Power port*1			
Hardware		3.5mm headphone port*1			



configuration		Support Micro TF card slot*1, maximum 64G	
		HDMI*1 Optional	
	Infrared fill light	Support	
	White fill light	Support	
	Speaker	2W*1	
	WIFI	2.4G Support IEEE 802.11b/g/n	
Basic parameters	Bluetooth	Support Bluetooth 2.1/3.0/4.0/4.2	
	Communication	4G (Optional: Customized procurement required)	
	method		
	Support	Support QR-code, barcode	
code	categories		
scanner(Optional)	the distance of	2-18cm	
	scanning code		
	Recognition	15times/s Max	
	speed		
Packaging	Weight	5.1Kg	
parameters	Size	445*335*334mm	

4. P18 Illustration

10.1 inch+10.1 inch:





(2)10.1 inch+15.6 inch





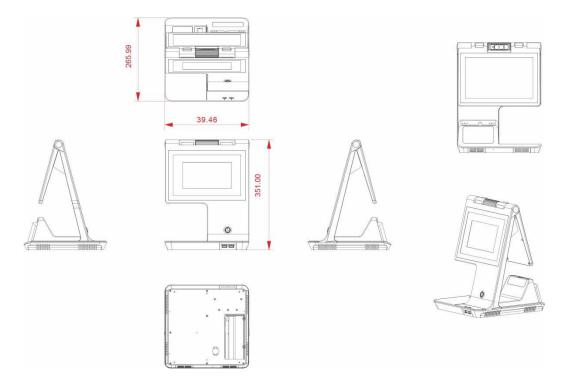
③7 inch+15.6 inch



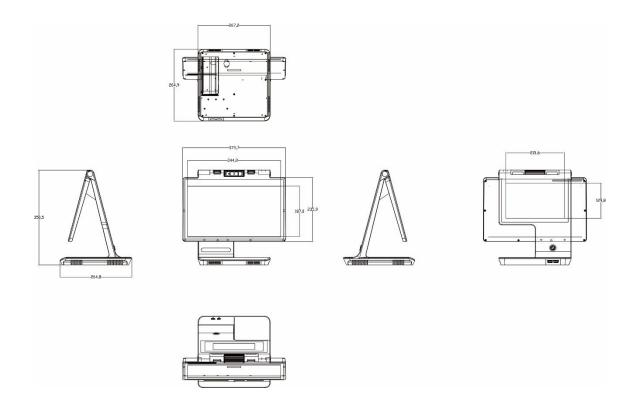


5. The Dimensions of P18

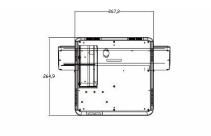
10.1 inch+10.1 inch appearance and size (267mm*264.9mm*350.5mm)



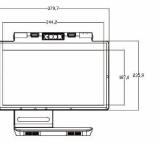
10.1 inch+15.6 inch Appearance and size (379.7mm*264.9mm*350.5mm)



7 inch+15.6 inch Appearance and size (379.7mm*264.9mm*350.5mm)











6. Indication of the appearance part

(-) P18 Description of the front part



(\equiv) P18 Description of the back part



7. Product packaging and instructions for use

(-) List of materials/tools

No.	Materials/tools name	Quantity	Description
1	Main unit and built-in accessories	1	Built-in accessories include: 12V power
			adapter, desiccant, inspection certificate,
			warranty card, etc.
2	Network cable (optional: need to be	Several	Used to route Ethernet and other
	purchased)		remaining traces
3	Network cable clamps, network	Several	Used to route Ethernet and other
	testers, diagonal pliers, electrical		remaining traces
	tape, wire buckles (optional: need to		
	be purchased)		

8. Installation considerations

1. In actual wiring, if the 12V power supply line of the host does not use a "dedicated power extension cable" and the distance is long, resulting in excessive equivalent resistance of the cable, it is prone to abnormal phenomena such as insufficient terminal voltage (\leq 11V), repeated restart of

the host, and crash.

2、The installation environment must not be humid, avoid strong electricity and strong electromagnetic field. For example, electromagnetic appliances, mobile phones and other electrical appliances that can be moved at will should be as far away from the equipment as possible.

3. This product is a precision device to avoid collision, drop, vibration, so as to avoid the motherboard device falling off or the camera internal damage, resulting in functional problems or performance problems of the product.

4 The device comes with a power adapter as shown in the picture, with a total length of 1.8 meters.

The extension of the power cord should not exceed 3 meters, otherwise it will cause insufficient voltage power supply on the host side of the device, and abnormal phenomena such as repeated restart and crash will occur.

If other adapters are used, such as 9V and 1A, insufficient voltage and too little current will cause the device to restart repeatedly.

The cable used should not be too thin (such as a thin network cable), it is recommended to connect multiple strands of the same cable in parallel or use a cable with a thickened copper core to ensure that the voltage > 11V.

Note: If you use a network cable, use 4 strands of network cable as the positive pole and 4 strands as the negative pole for the extension cable.

If you are not sure how to extend it, contact the vendor to replace the "dedicated power supply extension cable".